VAISALA

Visibility Sensor PWD50



Features

- Accurate, traceable measurement of prevailing visibility
- · Versatile and easy to install
- Easy to integrate
- Robust and dependable
- Weather-proof design reduces need for maintenance

Dependable operation of automated observation networks is a must today. Maritime observing systems need to work in inhospitable environments and also meteorological institutes face tough productivity and performance prerequisites. Vaisala Visibility Sensor PWD50 answers these needs with a mixture of robustness, dependability, versatility, and reliability. PWD50 measures visibility from 10 m to 50 km (from 32 ft to 31 mi).

Accurate Visibility Measurement

Calibrated with reference to a highly accurate transmissometer, PWD50 uses the proven forward-scatter measurement principle to measure meteorological optical range (MOR). The sensor optics are well-protected against contamination: the optical components point downwards, and hoods protect the lenses against precipitation, spray, and dust. This weather-proof design helps to sustain accurate measurement results.

Versatility

PWD50 architecture allows for easy integration to existing or newly designed systems in a cost-efficient manner. The sensor can be mounted on existing masts in many ways. The electrical

interfaces are in a single cable. Versatility is further enhanced with various options, such as pole masts, a selection of mounting adapters, power supply cabinets, and a modem for long distance communication.

Robust and Dependable

The downward-facing sensor hoods protect the optical surfaces from contamination, resulting in low maintenance needs and costs.

The optional hood heaters prevent the build-up of ice and/or snow in the optical path.

Solid Track Record

Thousands of PWD series sensors have been installed all around the world. They have undergone rigorous test programs. In the field, the sensors have

demonstrated very low failure rates. They have proved their robustness in the harshest climates and most demanding conditions, ranging from offshore to desert and from airport to roadside.



PWD50 reports meteorological visibility reliably from 10 meters to 50 kilometers (from 32 feet to 31 miles).



Technical Data

Measurement Performance

Operating principle Forward scatter measurement with

45° scattering angle

Observation range of MOR 10 ... 50 000 m (32 ... 164 000 ft)

±10 % at 10 ... 10 000 m

(32 ... 32 800 ft)

±20 % at 10 ... 50 km (6.2 ... 31 mi)

Operating Environment

Accuracy

Operating temperature -40 ... +60 °C (-40 ... +140 °F)

Operating humidity 0 ... 100 %RH

Inputs and Outputs

Power supply 12 ... 50 VDC (electronics)

24 VAC or 24 VDC for heater option

3 W (peak 10 W) Average power consumption

> With optional luminance sensor: 5 W With optional hood heaters: 65 W

Outputs Serial data line may be used either as RS-232 or RS-485 (2-wire) level

signals

3 relay controls (open collector) Analog output current: 0 ... 1 mA or

4 ... 20 mA 8-m power/data cable standard.

The PWD end is equipped with

connector

Auxiliary data Low visibility alarms in the data

messages. 3 adjustable alarm limits to

set the 3 relay controls. Hardware status (fail/warning) in

the data messages. Third relay control output can also be driven by

hardware status.

Mechanical Specifications

IP rating	IP66
Weight	3 kg (6.61 lb)
Dimensions (H × W × L)	140 × 404 × 695 mm (5.51 × 15.91 × 27.36 in)

Compliance

EMC Compliance

Radiated emissions	CISPR 16-1 CISPR 16-2
Radiated susceptibility	IEC 61000-4-3, 10 V/m
Conducted emissions	CISPR 16-1 CISPR 16-2
Conducted susceptibility	IEC 61000-4-6
EFT immunity	IEC 61000-4-4
ESD immunity	IEC 61000-4-2
Surge	IEC 61000-4-5





Spare Parts and Accessories

Pole mast

Interface unit with power supplies: 115/230 VAC

Luminance sensor PWL111

Hood heaters for harsh winter conditions

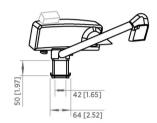
Support arm for mast installations

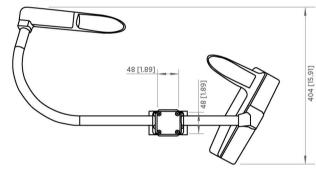
Pole clamp kit for mast top installations

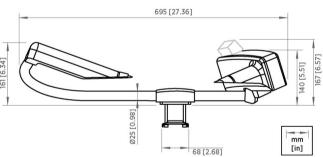
Calibration set PWA12

Maintenance cable 16385ZZ

Maritime insulator









In addition to meteorological observation networks, PWD50 is also well-suited for use in offshore operations.

Published by Vaisala | B211069EN-C © Vaisala 2018

All rights reserved. Any logos and/or product names are trademarks of Vaisala or its individual partners. Any reproduction, transfer, distribution or storage of information contained in this document is strictly prohibited. All specifications — technical included — are subject to change without notice.

