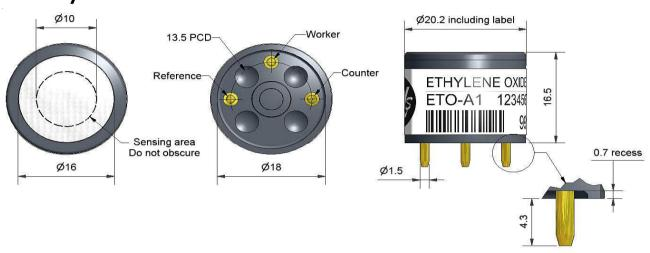


Technical specifications Version 1.0

ETO-A1 Ethylene Oxide Sensor

T: +44 (0)1376 556700 E: sensors@alphasense.com W: www.alphasense.com



Bottom View Top View Side View

Dimensions are in millimetres (± 0.1 mm).

Performance	Sensitivity Response time Zero current Resolution Range Linearity Overgas limit	nA/ppm in 20ppm EtO t90 (s) from zero to 20ppm EtO ppm equivalent in zero air RMS noise (ppm equivalent) ppm EtO limit of performance warranty ppm error at full scale, linear at zero, 40ppm EtO maximum ppm for stable response to gas pulse	2,000 to 3,200 < 150 ± 0.6 < 0.1 100 5 to 10 200
Lifetime	Zero drift Sensitivity drift Operating life	ppm equivalent change/year in lab air % change/month in lab air, twice monthly test months until 80% original signal (12-month warranted)	nd nd > 24
Environmental	Sensitivity @ -20°C Sensitivity @ 50°C Zero @ -20°C Zero @ 50°C	(% output @ -20°C/output @ 20°C) @ 50ppm CO (% output @ 50°C/output @ 20°C) @ 50ppm CO ppm equivalent change from 20°C ppm equivalent change from 20°C	20 to 50 120 to 160 < ± 0.5 < 2 to 4
Cross Sensitivity	H_2S sensitivity NO_2 sensitivity CI_2 sensitivity NO sensitivity	% measured gas @ 20ppm	< 200 < 50 < -1 < 80 < 50 < 30 < 0.5 < 100 < 0.1 90 < 0.1
Key Specifications	Temperature range Pressure range Humidity range Storage period Load resistor Bias voltage Weight	°C kPa % rh continuous months @ 3 to 20°C (stored in original container) Ω (recommended) mV (working electrode potential above reference electrode potential) g	-30 to 50 80 to 120 15 to 90 6 10 to 47 300 < 6



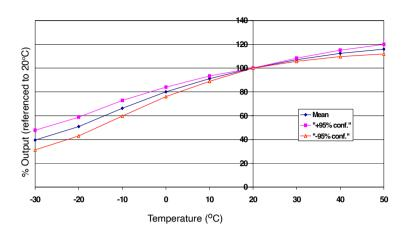


Figure 1 shows the variation in sensitivity caused by changes in temperature.

This data is taken from a typical batch of sensors.

The mean and ± 95% confidence intervals are shown.

Figure 2 Zero Temperature Dependence

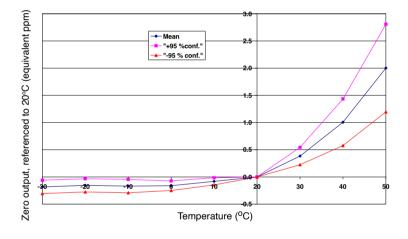
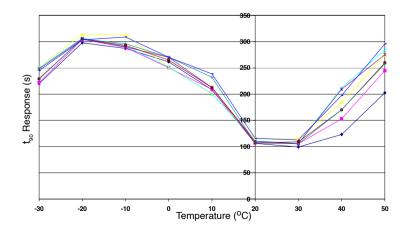


Figure 2 shows the variation in zero output caused by changes in temperature expressed as ppm gas equivalent, referenced to zero at 20°C.

This data is taken from a typical batch of sensors.

Figure 3 Response Time Temperature Dependence



The response time depends on both gas properties and sensor electrochemistry.

Diffusion of VOCs can be very slow at low temperatures.

At the end of the product's life, do not dispose of any electronic sensor, component or instrument in the domestic waste, but contact the instrument manufacturer, Alphasense or its distributor for disposal instructions. NOTE: all sensors are tested at ambient environmental conditions unless otherwise stated. As applications of use are outside our control, the information provided is given without legal responsibility. Customers should test under their own conditions, to ensure that the sensors are suitable for their own requirements.

In the interest of continued product improvement, we reserve the right to change design features and specifications without prior notification. The data contained in this document is for guidance only. Alphasense Ltd accepts no liability for any consequential losses, injury or damage resulting from the use of this document or the information contained within.(©ALPHASENSE LTD) Doc. Ref. ETO-A1/SEP22